

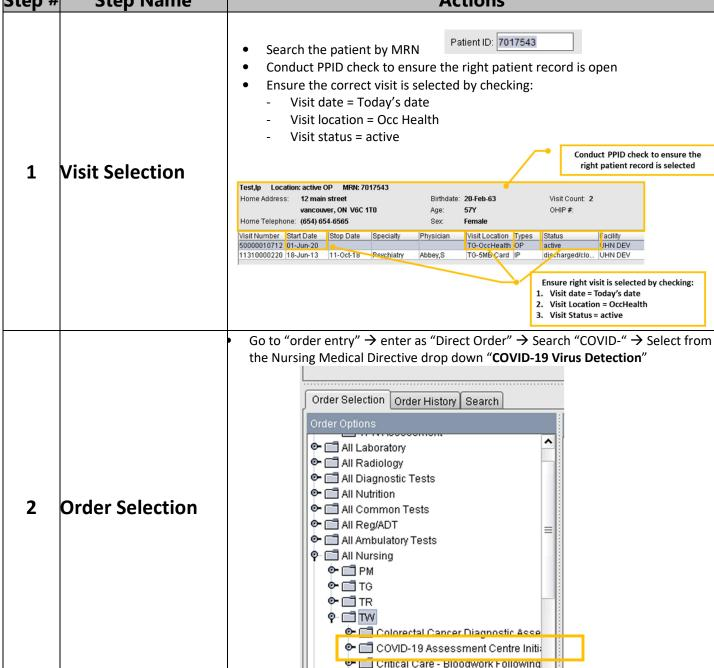
## **UHN Occupational Health**

COVID-19 - Swab & Go EPR Order Entry Tip Sheet

### UHN COVID-19 - Swab & Go EPR Order Entry Tip Sheet

\*Tip Sheet courtesy of UHN Health Services

Input employee data into EPR Order Entry — COVID-19 Virus Detection IMPORTANT – The below fields are used for Data Reporting to UHN Leadership. They help IPAC and Occ health to proactively see emerging trends. Please try to be accurate in you selections (ask clarifying questions with presenting employee to be able to select the best options in EPR). Step # **Step Name Actions** Patient ID: 7017543 Search the patient by MRN

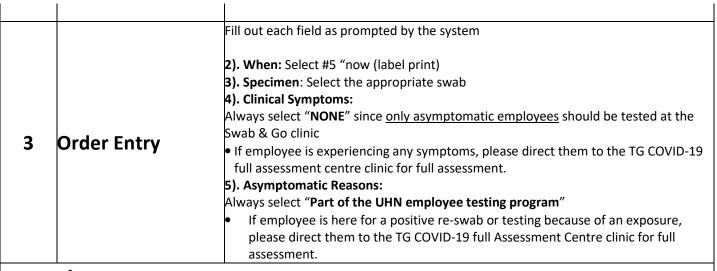


• T Critical Care - Chlorhexidine Glucor

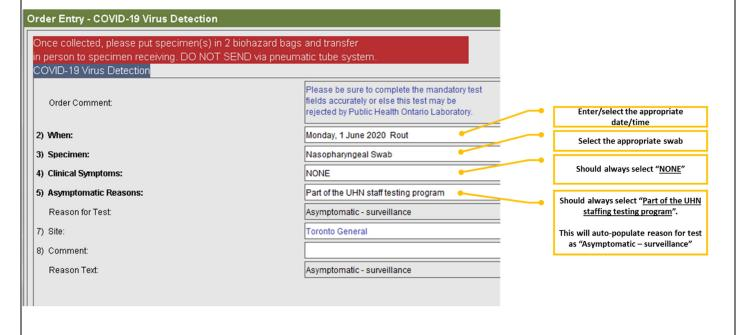


# **UHN Occupational Health**

#### COVID-19 - Swab & Go EPR Order Entry Tip Sheet



## **Example:**



# 4 Edit Collector

Patient Shortcuts
Chart Review
Order Entry
Patient Care Schedule
Specimen Collection
Unscheduled Procedure
All Assessments Report
Vital Signs Trend Report

Patient Shortcuts
Corder Entry - COVID
Once collected, please specimen receiving.
COVID-19 Virus Deta
Fraguency/Schedule
Bloods
Vital Signs Trend Report

Spulum, Stool, Swabs, Unine

Choose the Covid test and open, once open select 'edit', choose collector field and enter Collecting RN/other name. Save once complete.



# **UHN Occupational Health**

**COVID-19 – Swab & Go EPR Order Entry Tip Sheet**